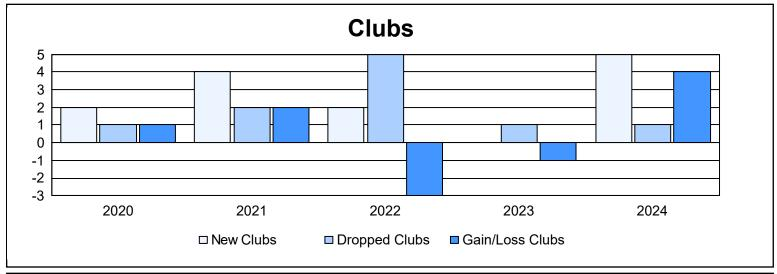
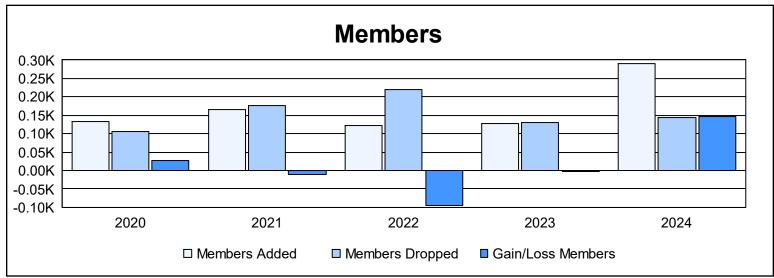
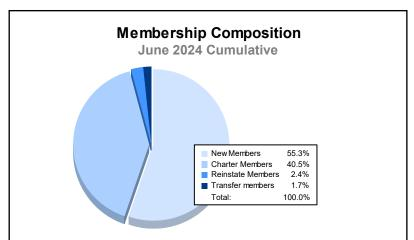
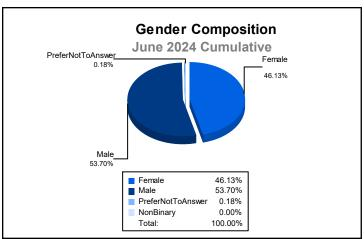
District N 3 As of June 2024 Cumulative

Year	New Clubs	Dropped Clubs	Gain/ Loss Clubs	New Members	Charter Members	Reinstate Members	Transfer Members	Total Member Added	Total Members Dropped	Gain/ Loss Members
2019-2020	2	1	1	73	49	9	3	134	106	28
2020-2021	4	2	2	57	102	3	3	165	176	-11
2021-2022	2	5	-3	72	43	6	2	123	219	-96
2022-2023	0	1	-1	106	9	4	8	127	131	-4
2023-2024	5	1	4	161	118	7	5	291	144	147
Average	3	2	1	94	64	6	4	168	155	13









MBR0065 Page 2 of 2 9/11/2024 1:37:15PM